



eTwinning


PRACTICMATHIC  
(2021-2022)

A CLIL  
PROJECT!



**İBB YAVUZ  
SULTAN SELİM  
KIZ AIHL**

**PROJECT  
SUMMARY**



# OUR PARTNERS



**Ayşenur ERCAN**

Yönetici

Başakşehir, İstanbul, Türkiye

İBB Yavuz Sultan Selim Kız Anadolu  
İmam Hatip Lisesi

Son erişim: 05.03.2022



**Kadir Akbal**

Öğretmen yönetici

Osmancık, Türkiye

MELİHA-RIFAT GÖBEL  
ORTAOKULU

Son erişim: 05.01.2022



**Kübra Öğretmen**

Yönetici

Avcılar, Türkiye

Avcılar İnönü Ortaokulu

Son erişim: 07.03.2022



**MÜGE PEKEL**

Öğretmen Üye

Avcılar, Türkiye

Avcılar İnönü Ortaokulu

Son erişim: 18.10.2021



**Pınar Aksu**

Öğretmen yönetici

Etimesgut, Türkiye

Ahi Evran Ortaokulu

Son erişim: 06.02.2022



**Reyhan Tarhan**

Öğretmen yönetici

AKHİSAR, Türkiye

Hilaliye Kız Anadolu İmam hatip  
lisesi

Son erişim: 03.03.2022



**SERRA TURSUN**

Öğretmen yönetici

Ereğli, Türkiye

Ormanlı Ortaokulu

Son erişim: 06.03.2022



**Tea Katnić**

Öğretmen yönetici

Gospić, Hırvatistan

Osnovna škola dr. Jure Turića

Son erişim: 05.01.2022



**Vasfiye Karakoç**

Öğretmen yönetici

Selçuklu, Türkiye

Cumhuriyet Mahallesi Ahmet  
Haşhaş Ortaokulu

Son erişim: 17.02.2022



**Zeliha Dünder**

Öğretmen yönetici

Başakşehir, İstanbul, Türkiye

İBB Yavuz Sultan Selim Kız Anadolu  
İmam Hatip Lisesi

Son erişim: 20.01.2022



# OUR POSTERS AND LOGOS

Our students designed posters and logos for our project.



Our students also designed infographics to recap what they learned in the project.



We voted the best poster and logo for the project.



**PRACTICMATHIC**

**Tips: How To Cope with Maths?**

Learning how to do four operations practically...

**ADDITION**

$$\begin{array}{r} 89 + 34 \\ \hline 80 \ 9 \ 30 \ 4 \\ \hline \text{tens } 80 + 30 = 110 \\ \text{ones } 9 + 4 = 13 \\ 110 + 13 = 123 \end{array}$$

**MULTIPLICATION**

$$\begin{array}{r} 5 \ 5 \ 7 \\ \times 6 \ 2 \\ \hline 7 \times 2 = 14 \\ \hline 5 \ 5 \ 7 \\ \times 6 \ 2 \\ \hline 3 \ 5 \ 3 \ 4 \\ \hline 5 \times 2 + 6 \times 7 + 1 = 53 \\ 5 \times 6 + 5 = 35 \end{array}$$

**MULTIPLICATION WITH DIAGRAM**

$$34 \times 28 = 952$$

ZELİHA DÜNDAR - İBB YAVUZ SULTAN SELİM KIZ AİHL

Keep Learning, Keep Growing.

**PRACTICMATHIC**

EASY WAYS TO LEARN MATHS

**15 x 12 = ?**      **95 x 94 = ?**

**Point 1**

10 tane 12 = 120  
5 tane 12 = 60  
120 + 60 = **180**

**Point 1**

Büyük sayıları küçük sayılara dönüştür!

**Point 2**

12 tane 15 aramak için;  
10 tane 15 = 150  
2 tane 15 = 30  
150 + 30 = **180**

**Point 2**

100 - 95 = 5  
100 - 94 = 6  
5 x 6 = **30** (Bunu koy bir kenara.)

**Point 3**

5 + 6 = 11  
100 - 11 = **89**  
ve önceki rakamı yanına koy. Yani;  
**8930**

**TIP 1**


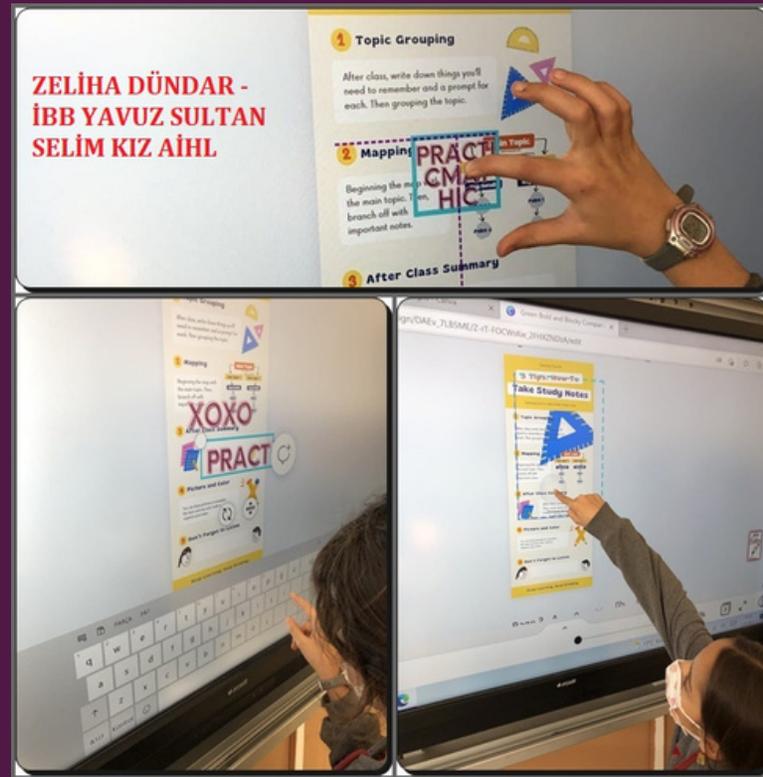
$$\begin{array}{l} 15^2 = 225 \\ 25^2 = 625 \\ 35^2 = 1225 \\ 45^2 = 2025 \\ \vdots \\ 95^2 = 9025 \end{array}$$

**TIP 2**

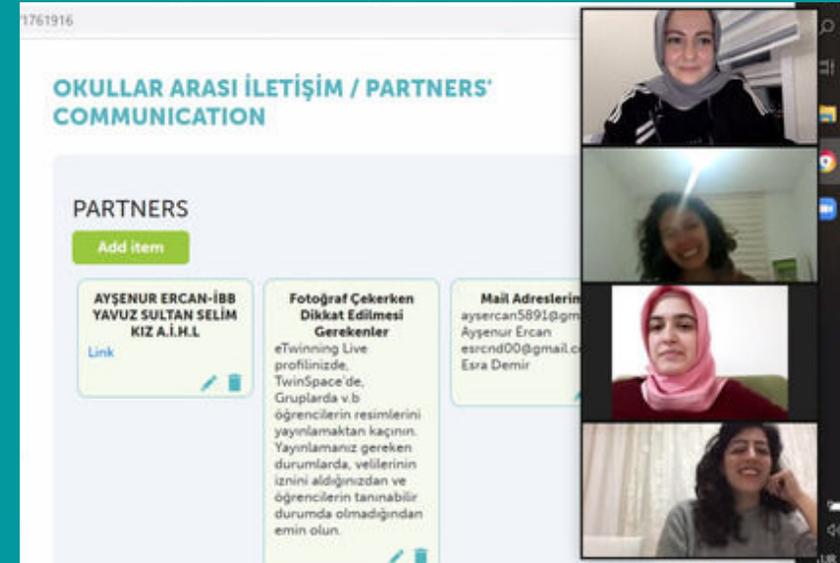
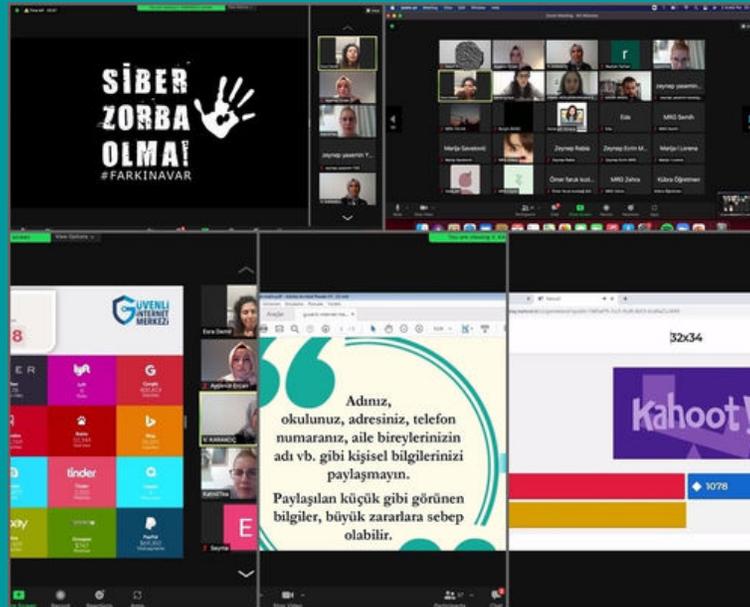
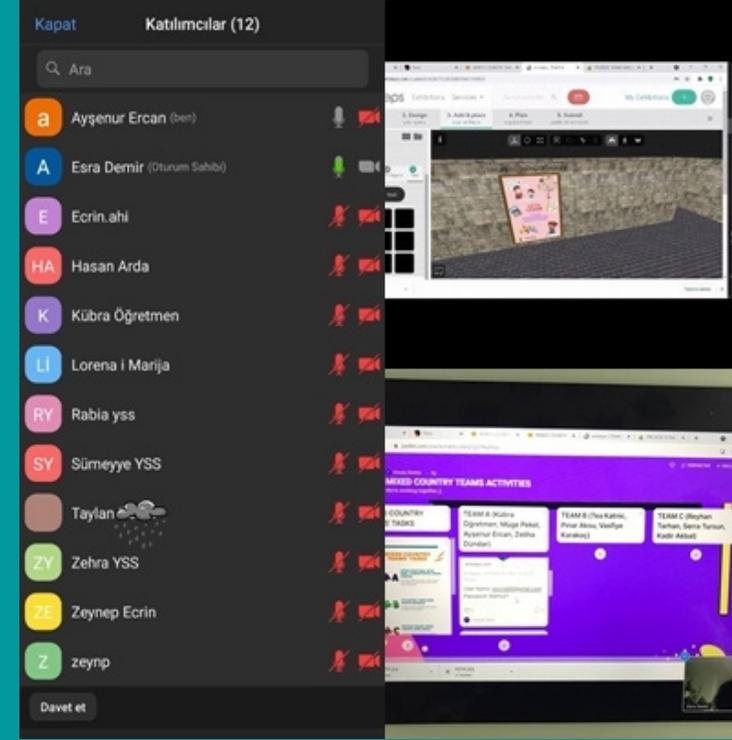
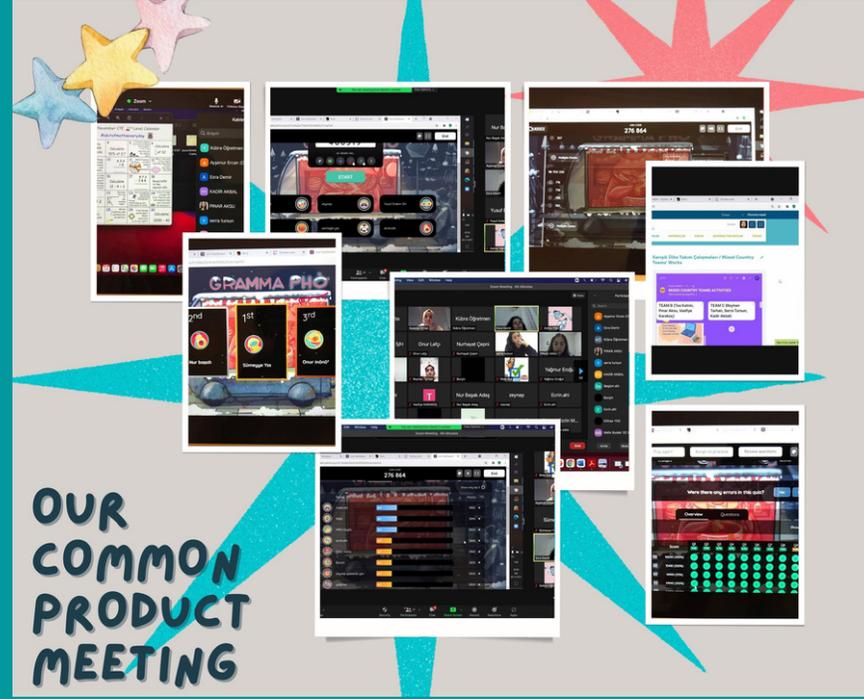
$$\begin{array}{r} 9 \times 1 = 9 \\ 9 \times 2 = 18 \\ 9 \times 3 = 27 \\ 9 \times 4 = 36 \\ 9 \times 5 = 45 \\ 9 \times 6 = 54 \\ 9 \times 7 = 63 \\ 9 \times 8 = 72 \\ 9 \times 9 = 81 \\ 9 \times 10 = 90 \end{array}$$

AYŞENUR ERCAN  
İBB YAVUZ SULTAN SELİM KIZ ANADOLU İMAM HATİP LİSESİ

# OUR eTWINNERS SET TO WORK ON THE PROJECT.



# WE HELD SOME MEETINGS TO PROMOTE COOPERATION BETWEEN OUR PARTNERS.



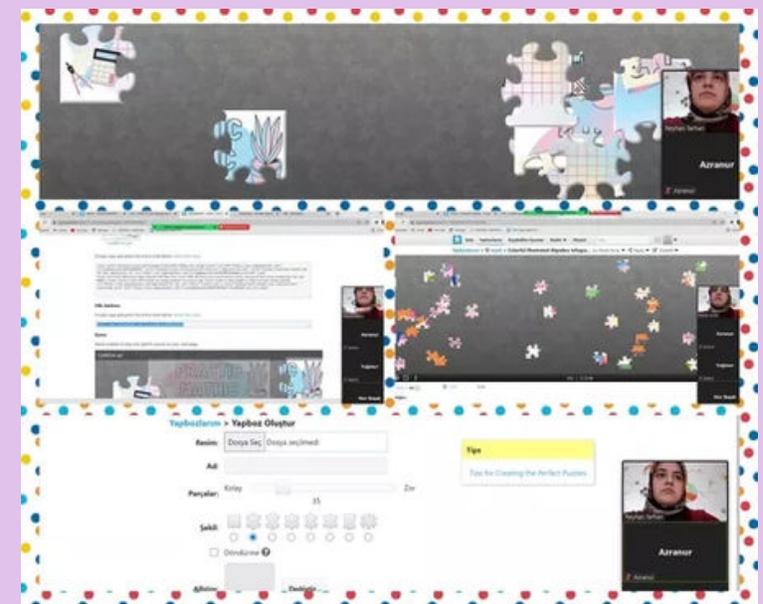
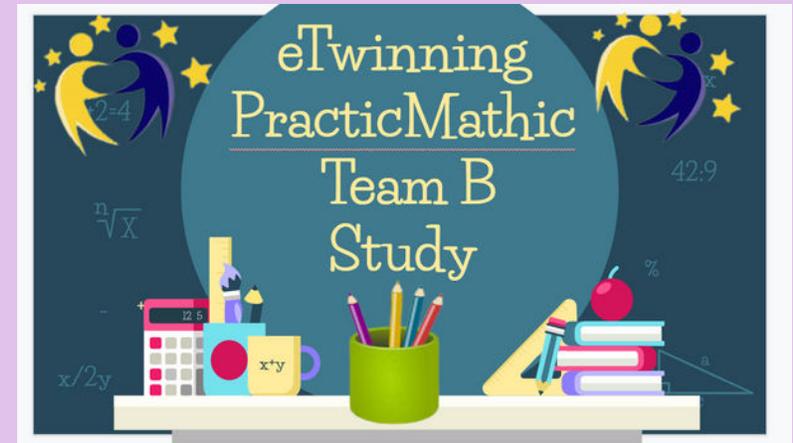
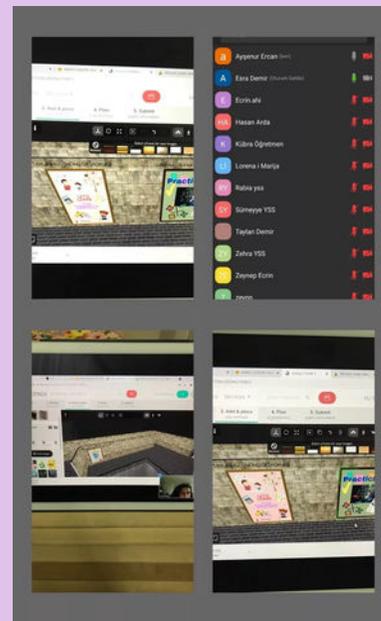
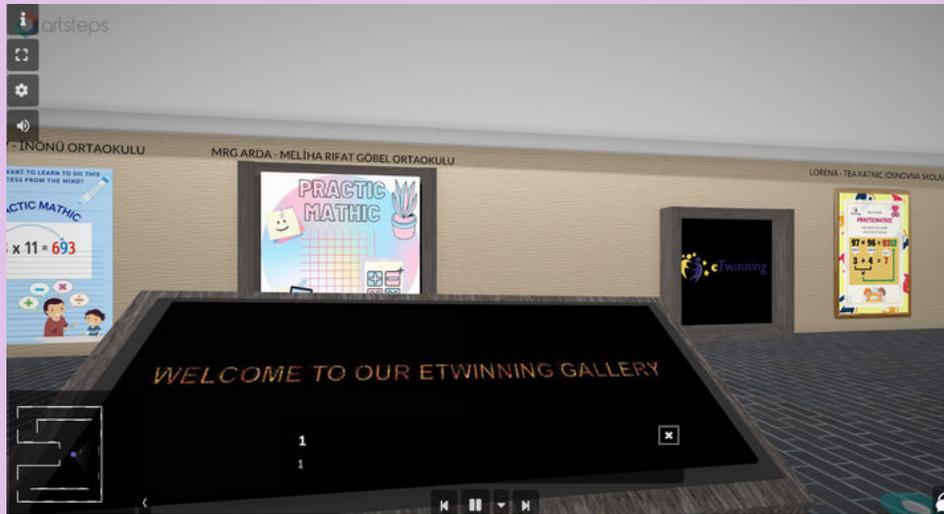
# TASKS AMONG PARTNERS


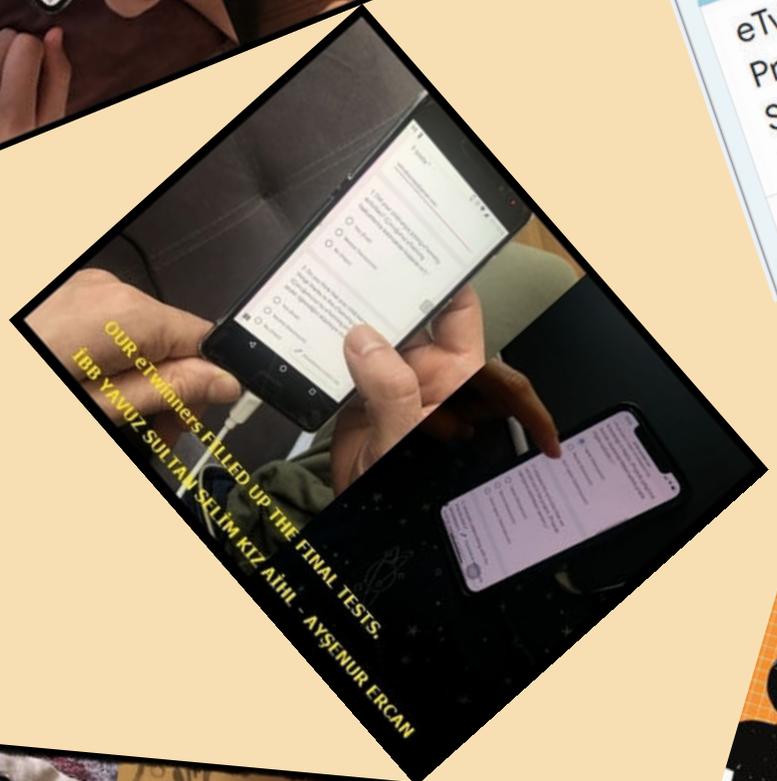
ORGANIZING E-SAFETY WEBINAR AND PREPARING A QUIZ ABOUT E-SAFETY		VASFİYE KARAKOÇ - CUMHURİYET MAH. AHMET HAŞHAŞ ORTAOKULU
ORGANIZING A LOGO CONTEST – PREPARING A VOTING SURVEY FOR THE CONTEST	CANVA, LOGOMAKER, HATCHFUL, GRAPHICSPRING, IMAGECHEF, PHOTO LAB, TRICIDER (LOGO VOTING IS ALSO AVAILABLE IN THIS PROGRAM)	SERRA TURSUN - ORMANLI ORTAOKULU
ORGANIZING A POSTER CONTEST - PREPARING A VOTING SURVEY FOR THE CONTEST	POSTERMYWALL, CANVA, POSTERS (MOBILE APPLICATION),	PINAR AKSU - AHİ EVRAN ORTAOKULU
ORGANIZING ONLINE MEETINGS		ZELİHA DÜNDAR - İBB YAVUZ SULTAN SELİM KIZ ANADOLU İMAM HATİP LİSESİ
ORGANIZING ONLINE TEAM ACTIVITIES	KAHOOT, QUIZZ, WORDWALL, ETC.	KADİR AKBAL - MELİHA-RIFAT GÖBEL ORTAOKULU
PREPARING END-OF-MONTH ACTIVITY REPORT		AYŞENUR ERCAN - İBB YAVUZ SULTAN SELİM KIZ ANADOLU İMAM HATİP LİSESİ
CREATING MIXED TEAMS – ORGANIZING COMMON PRODUCT		AYŞENUR ERCAN - İBB YAVUZ SULTAN SELİM KIZ ANADOLU İMAM HATİP LİSESİ

TASKS	DESCRIPTION	TEACHERS-SCHOOLS
COMBINING THE SCHOOLS' PROJECT INTRO VIDEOS INTO A SINGLE VIDEO, MAKING WORD CLOUD ABOUT THE PROJECT (IF POSSIBLE, YOU CAN GIVE A LINK TO THE WORD CLOUD MAKING WEBSITE BY PADLET)	YOU SHOULD WRITE THE NAME OF THE TEACHER AND THE SCHOOL AFTER EACH VIDEO.	SERRA TURSUN - ORMANLI ORTAOKULU
STARTING A BLOG PAGE ABOUT THE PROJECT	PREPARING A CONTENT ABOUT THE PROJECT TOPIC SUCH AS PRACTICAL MULTIPLICATION OPERATIONS, ETC.	PINAR AKSU - AHİ EVRAN ORTAOKULU
OPEN A YOUTUBE CHANNEL FOR THE PROJECT (EVERY SCHOOL CAN USE THE SAME YOUTUBE CHANNEL FOR UPLOADING OTHER VIDEOS)		TEA KATNIC - OSNOVNA ŠKOLA DR. JURE TURIČA
OPENING INSTAGRAM AND FACEBOOK ACCOUNTS FOR THE PROJECT	YOU SHOULD FOLLOW THESE ACCOUNTS AND GIVE NEWS FEED SIMULTANEOUSLY LIKE ON TWinspace	REYHAN TARHAN - HİLALİYE KIZ ANADOLU İMAM HATİP LİSESİ
PREPARING PRE-SURVEY AND FINAL SURVEYS	WHEN EVALUATING THE PROJECT FINAL STEP; SURVEYS FOR STUDENTS, PARENTS AND TEACHERS WILL BE PREPARED AND A THREAD WILL BE STARTED ON THE FORUM OF TWinspace AND EVERYONE WILL LEAVE A COMMENT ABOUT IT.	KÜBRA ÖĞRETMEN-AVCILAR İNÖNÜ ORTAOKULU



# OUR MIXED COUNTRY TEAM ACTIVITIES





PROJECT FINAL TEST FOR STUDENTS

# PRACTIC MATHIC

## eTwinning "PracticMathic" Project Final Evaluation for Students

For Students

practicmathic@gmail.com [Switch account](#)

**Required**

eTwinning

# Practic Mathic

1. To teachers and all students took part in our amazing project. One of our former projects is Team Check.
2. Our students first met each other at the online meeting meeting held in the project.
3. According to our meeting with them, tasks were shared with our students and teachers.
4. Pre-tests were prepared for our students, teachers and parents.
5. Our students began preparing some content for the project with their project job cards for week 2 Term.
6. We, as partners, prepared a list of materials and designed our school a learning board.
7. Our students played online quiz games prepared via Kahoot during our online meetings.
8. We created online primary lessons and carried out creating a theme, preparing practice and creating 3D games.
9. We planned to make a 2021 Year calendar as a final project in the project.
10. We completed designing our calendar with the partners of Çarşamba program.

PRE-TEST

1. Do you like math? \*

Yes  No

2. Do you think mathematics is fun? \*

Yes  No

3. Are you having trouble doing your homework? \*

Yes  No

4. Do you need to learn to do the four operations mentally? \*

Yes  No

5. Do you think your four operations skills come in handy in your daily life? \*

Yes  No

6. Do you know how to use math 2 books? \*

Yes  No

7. Have you participated in an eLearning project before? \*

Yes  No

8. Do you believe that you will have employment potential in the future? \*

Yes  No

PRE-SURVEY FOR STUDENTS

Analizler

Ortama girer	Ortama girer	Arak
0-2 puan	0-2 puan	0-2 puan
System post dijitalim		

Arak puan

2. Do you enjoy collaborating with other colleagues? (Please answer for each of your partners)

1 answer

4. Did you hear about other European initiatives such as eSafety Label and CodeWeek Initiative (organization/agency only)

1 answer

According to the result of Question 3, All the teachers in the project enjoyed meeting new partners and collaborating with their colleagues.

According to the result of Question 4, all the teachers think that they learned about eSafety Label and CodeWeek activities because they have never heard about them before. They say they heard about them for the first time in this eLearning project. They got interested in increasing their information about how to get eSafety Label and how to carry out a coding activity for CodeWeek. They say they are going to start new projects and apply for eSafety labels next year.

**WE HELD PRE-TEST AND FINAL TEST FOR OUR PROJECT.**



# OUR FINAL/COMMON PRODUCT



**January**

**PracticMathic**

AVCILAR / İNÖNÜ ORTAOKULU

**MATHS CHALLENGE**

Calendar grid for January with math problems and puzzles.

**MAY 2022**

İBB YAVUZ SULTAN SELİM KIZ AİHL

Calendar grid for May 2022 with math problems and puzzles.

**SEPTEMBER 2021**

ORMANLI ORTAOKULU

Calendar grid for September 2021 with math problems and puzzles.

**February**

AVCILAR / İNÖNÜ ORTAOKULU

2022

**PracticMathic**

Calendar grid for February 2022 with math problems and puzzles.

**JUNE 2022**

İBB YAVUZ SULTAN SELİM KIZ AİHL

Calendar grid for June 2022 with math problems and puzzles.

**PRACTICMATHIC**

**OCTOBER 2022**

HİLALİYE KIZ ANADOLU İMAM HATİP LİSESİ

Calendar grid for October 2022 with math problems and puzzles.

**March**

AVCILAR / İNÖNÜ ORTAOKULU

**LEGENDARY MATHEMATICIANS**

Calendar grid for March featuring portraits of famous mathematicians.

**JULY 2022**

AHL EVRAN ORTAOKULU

Calendar grid for July 2022 with math problems and puzzles.

**PRACTICMATHIC**

**NOVEMBER 2022**

CUMHURİYET MAHALLESİ AHMET HAŞAŞ ORTAOKULU

Calendar grid for November 2022 with math problems and puzzles.

**April 2022**

**PracticMathic**

İBB YAVUZ SULTAN SELİM KIZ AİHL

Calendar grid for April 2022 with math problems and puzzles.

**AUGUST 2022**

MELİHA-RIFAT ÇÖBEL ORTAOKULU

	S	M	T	W	T	F	S
1X1	2X1	3X1	4X1	5X1	6X1		
3+4	5+3	6+3	3+7	9+2	5+7	4+9	
28/2	75/5	48/3	68/4	90/5	76/4	80/4	
57-36	54-32	31-8	39-15	63-38	68-42	38-11	
121/11+	8X9-		12X12-				
17	43		113				

Calendar grid for August 2022 with math problems and puzzles.

**December**

OSNOVNA SKOLA DR. JURE TURICA

Calendar grid for December 2022 with math problems and puzzles.

OUR STUDENTS PRODUCED A COMMON PRODUCT IN OUR PROJECT. WE DESIGNED A CALENDAR OF THE YEAR "2022" WITH OUR PARTNERS.



# By the way, we have improved our professional skills...





**WE APPRECIATE ALL THE  
CONTRIBUTORS IN OUR  
PROJECT...**

